

Journal of Engineering Research and Reports

Volume 26, Issue 10, Page 107-113, 2024; Article no.JERR.123710 ISSN: 2582-2926

Research Status and Trend of Three-Dimensional Force Sensor

Zihao Lu^{a*} and Hongxuan Lou^a

^a School of Mechanical Engineering, North China University of Water Resources and Electric Power, Zhengzhou-450045, China.

Authors' contributions

This work was carried out in collaboration between both authors. Both authors read and approved the final manuscript.

Article Information

DOI: https://doi.org/10.9734/jerr/2024/v26i101293

Open Peer Review History:

This journal follows the Advanced Open Peer Review policy. Identity of the Reviewers, Editor(s) and additional Reviewers, peer review comments, different versions of the manuscript, comments of the editors, etc are available here: https://www.sdiarticle5.com/review-history/123710

Original Research Article

Received: 25/07/2024 Accepted: 27/09/2024 Published: 04/10/2024

ABSTRACT

The sensor can simultaneously detect the force value information of three dimensions in the threedimensional space. With the progress of science and technology and the development of the Internet, the sensor is widely used in many fields such as medical rehabilitation and aerospace. The three-dimensional force sensor based on the measuring principle of resistance strain gauge, capacitance type and piezoelectric type is introduced. Because of its advantages of high precision, mature technology and wide measuring range, the three-dimensional force sensor becomes the most mature kind of sensor. At present, the main goal of the elastomer design of the sensor is to improve the measurement accuracy of the sensor and reduce the coupling error between dimensions. Finally, the development trend of the three-dimensional force sensor is prospected based on the research and application status of the three-dimensional force sensor.

Keywords: Three-dimensional force sensor; elastomer structure; resistance strain formula; force perception; sensor application.

*Corresponding author: Email: Izh9907200401@163.com;

Cite as: Lu, Zihao, and Hongxuan Lou. 2024. "Research Status and Trend of Three-Dimensional Force Sensor". Journal of Engineering Research and Reports 26 (10):107-13. https://doi.org/10.9734/jerr/2024/v26i101293.

1. INTRODUCTION

The three-dimensional force sensor can perceive the three-dimensional force perception information in the six-dimensional space, with representative perceptive Fx/Fy/Fz, Fx/Fy/Mz and Mx/My/Fz. With the progress of science and technology, intelligent and autonomous robot control requires sensors to provide accurate force value information for work interaction. Three-dimensional force sensors are widely used in medical rehabilitation [1-2], aerospace [3-5] and other fields, such as aircraft wind tunnel detection. vehicle collision detection and mechanical parts quality detection. The development of sensors has been affecting the development of intelligent manufacturing and intelligent equipment, so the current research on sensors is very important.

The sensor is mainly composed of elastomer unit, signal acquisition card, calibration system and so on. In this paper, the measurement principle of three-dimensional force sensor, elastomer structure design and other aspects of the current research content are summarized, and its application scenario is analyzed, and finally combined with the current research status of three-dimensional force sensor, the future development prospect of three-dimensional force sensor is prospected.

As a kind of precision measuring tool, threedimensional force sensor has shown wide application prospect and irreplaceable importance in modern science and technology field. This simultaneously sensor can measure the force of an object on three axes. providina accurate and reliable data support for various industrial and scientific applications.

From an industrial point of view, three-axis force sensors play a pivotal role in automated production lines, robotics, and aerospace. In the automatic production line, through real-time monitoring of the force changes in the three directions of the object, various parameters in the production process can be accurately controlled to improve production efficiency and quality. In robotics, axial force sensors can help robots sense and operate objects more accurately, and realize the automated execution of complex tasks. In the aerospace field, the three-axis force sensor can accurately measure the stress of the aircraft during flight, providing critical data for flight control and navigation. In addition, the three-axis force sensor also plays an important role in scientific research. In the fields of physics, mechanics, biomedicine and so on, the properties, structures and interaction mechanisms of matter can be deeply studied by accurately measuring the forces on objects. These research results not only help to promote the progress of science and technology, but also provide strong support for the development of human society

2. MEASUREMENT PRINCIPLE OF THREE-DIMENSIONAL FORCE SENSOR

According to the measurement principle, it can be divided into piezoelectric type, capacitive type, inductance type, resistance type and other types, among which the most widely used is the resistance sensor, and the most common resistance sensor is the force sensor.

2.1 Resistance Strain Gauge Sensor

Resistance strain gauge three-dimensional force sensor mainly uses resistance strain effect to measure external force. The principle is to paste the resistance strain gauge on the sensor elastomer and carry out Wheatstone bridge construction. When the elastic body is deformed after the sensor is stressed, the resistance strain resistance changes due to gauge the deformation, and the resistance signal is converted into the voltage signal output through the Wheatstone bridge. It is characterized by adaptability to a variety of harsh environments and is suitable for both static and dynamic detection. Zhao Y Z proposed a threedimensional force sensor with rigid and flexible parallel, which can be used for positioning and attitude adjustment of the platform. Man [6] proposed a three-dimensional force sensor in series. Strain gauges were pasted on three hinges to sense the force value. The sensor was used in the field of medical rehabilitation.

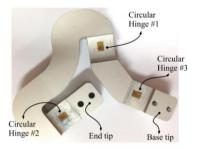


Fig. 1. Proposed compliant structure for the three-axis F/T sensor [6]

2.2 Capacitive

The flexible three-dimensional force sensor converts external load signal into capacitance signal, and the acquisition circuit converts capacitance change into electrical signal output sensor. The capacitance sensor is mainly composed of upper and lower electrode plates and the dielectric laver in the middle. When the sensor is subjected to an externally loaded load, the dielectric layer will produce corresponding deformation, causing the relative position between the upper and lower electrode plates to change, and the capacitance will change accordingly, so as to convert the change of external force into the change of capacitance. The capacitive three-dimensiona force sensor is characterized by high temperature resistance, good dynamic response stability, high sensitivity, simple structure, flexible application. It is widely used in the electronic field.

Huang Ying designed a capacitive haptic sensor with a coplanar multi-electrode structure, as shown in Fig. 1. The capacitance can be changed by compressing the composite dielectric layer to affect the electric field distribution, so that the detection of three-dimensional force within the range of 0-10 N can be achieved, and the normal and tangential sensitivities can reach 0.0095, 0.0053 and 0.0060 N-1 respectively. The sensor adopts the structure of the same surface electrode. Compared with the traditional parallel plate capacitance structure, the wiring is more convenient, conducive to the sensor array, and also more suitable for curved surface loading [7]. Liang [8] proposed a flexible capacitive tactile sensor array with truncated PDMS pyramid array as the dielectric laver. As shown in Fig. 1, the sensor array is composed of 4×4 sensor units, and each sensor unit is composed of four planar capacitors. The sensor has high sensitivity for

normal force and tangential force measurement. Its sensitivity in x-axis, y-axis and z-axis is 58.3%/N, 57.4%/N and 67.2%/N respectively, but its measurement range is small and the process is complicated.

2.3 Piezoelectric

The piezoelectric three-dimensional force sensor detects the force value through the piezoelectric effect. When the piezoelectric material deforms, under the action of internal electron polarization, the two opposite surfaces of the material have charge and negative charge positive respectively, and the charge disappears after the deformation is recovered. The above phenomenon is called the piezoelectric effect. The piezoelectric tactile sensor feeds back the external information through the piezoelectric effect of the piezoelectric material. At present, the commonly used piezoelectric materials include piezoelectric ceramic, quartz crystal and PVDF (polyvinylidene fluoride ethylene).

As shown in Fig. 3. The sensor pastes PVDF piezoelectric film on the four sides of the fouredge platform. When the contact surface of the prism is subjected to different forces in different directions, the pressure on each film on the side wall is also different, resulting in different amounts of positive and negative charges. By measuring the electrical signal, the information of the loaded three-dimensional force can be reflected [9]. Liu proposed a novel fingertip piezoelectric tactile sensor array capable of recognizing roughness information. Four tactile units were arranged as a 2x2 matrix to form a tactile sensor array. The sensor has good flexibility and repeatability, and can identify seven stimuli of multiple spatial cycles at different scanning speeds, with a recognition rate of up to 99.93% [10].

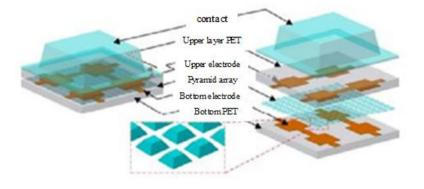


Fig. 2. Flexible capacitive haptic sensor array based on truncated PDMS pyramid [7]

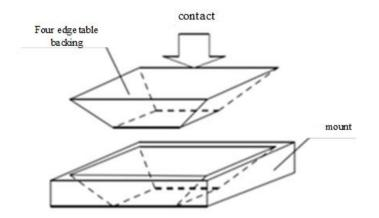


Fig. 3. Sensor head structure design [9]

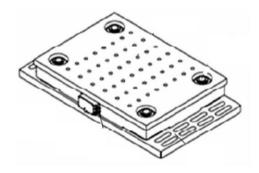
The advantages of resistance strain sensor are high measurement accuracy, wide measurement range frequency and dood response characteristics. However, it has disadvantages. such as nonlinear error and weak signal output. The advantages of capacitive sensor are high sensitivity, wide frequency range with high structure resolution, simple and strong environmental applicability. There are also disadvantages, and the complex parasitic capacitance of the conditioning circuit has a large impact. The advantages of piezoelectric sensor are good dynamic response, good accuracy, high resolution, compact structure, small size, strong rigidity, charge leakage, difficult static force and measurement low resolution. The improvement of sensor sensitivity can be processed by decoupling algorithm, or the deformation of sensor elastic body can be amplified to make the output signal of sensor obvious.

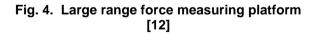
3. THREE-DIMENSIONAL FORCE SENSOR ELASTOMER DESIGN

The core unit of a three-dimensional force sensor is an elastic body, which plays a key role in the sensitivity and dimensional coupling of the sensor [11]. The structure of elastomer is divided into one type and combined type.

3.1 Combined Structure Design

The combined sensor is the sensor that is processed separately by the elastomer and then assembled. The combined sensor is easy to process, and different structures can be obtained through different combination methods. Gong et al. [12] proposed a three-dimensional force measuring platform based on four parallel threedimensional force sensors for the measurement of high-speed train bogie parameters, as shown in Fig. 4. Zhao Y Z et al. [13] proposed an over constrained planar parallel three-dimensional force sensor. Six single-dimension force sensors were combined in parallel to measure the force. The measurement accuracy of the sensor was 2.56% for radial force, 0.92% for torque, 2.56% for class I error, and 2.29% for maximum class II error. If a single elastomer of the combined sensor is deformed and damaged, it can be reprocessed to make one, and the secondary calibration of the subsequent sensor can be avoided after direct replacement.





3.2 Integrated Structure Design

The integrated sensor elastomer is processed by removing a whole material, and the integrated sensor does not need to be installed, and there is no friction and no gap between the elastomers. Qin [14] proposed an elastomer design of a small three-dimensional force sensor, as shown in Fig. 5. The cantilever beam and double-hole parallel beams of the cantilever beam were designed.

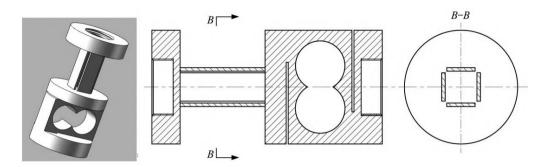


Fig. 5. Cantilever type double hole parallel beam elastic structure [14]

The results show that the elastomer has high accuracy, strong anti-lateral load bias ability and object understanding coupling ability, which can ensure the measurement accuracy of the small three-dimensional force sensor. Luo [15] proposed a simple strain-type three-dimensional force sensor. Compared with the current strainmulti-dimensional force sensor, type the developed strain-type three-dimensional force sensor has a great improvement in the interdimensional coupling error, the maximum error occurs when the force Fz acts, and the interdimensional interference is only 0.8775%. From the above literature analysis, it can be concluded that the main purpose of scholars' research on the elastomer of the current three-dimensional force sensor is to improve the sensitivity of the reduce the coupling between sensor. dimensions, and thus improve the measurement accuracy.

Three-dimensional force sensor is widely used in medical rehabilitation, aircraft wind tunnel test, collision detection and other fields play an important role, accurately provide force value information, can also be applied to Threedimensional turning force detection.

4. THREE-DIMENSIONAL FORCE SENSOR SCENARIO APPLICATION

4.1 Medical Rehabilitation Test

Sensors are already playing a key role in the medical industry, According to the requirements of pulmonary interventional surgery, Liu Yanhong et al. [15] from Zhengzhou University designed a segmented fiber grating three-dimensional force sensor to provide accurate and real-time end-force feedback for flexible robots. The transverse force sensitivity coefficients were 431.3 pm/N and 517.6 pm/N, the axial force sensitivity coefficients were 153.5 pm/N, and the root-

mean-square errors were 0.026, 0.025 and 0.041 N, respectively. Luo Wei [16] designed and implemented a 6-DOF upper limb exoskeleton rehabilitation system based on direct force control, which can realize multiple modes such as active, passive, resistance and exercise prescription. The system can continuously monitor the contact force during exercise and help avoid sports injuries. The closed-loop sensorimotor training can be formed when the brain-computer interface is combined with functional electrical stimulation technology, which provides a new research tool for the clinical limb exoskeleton application of upper rehabilitation system.

4.2 Turning Force Detection

Zhang Jun [17] from developed an integral piezoelectric three-way turning dynamometer with double elastic ring structure in view of the measurement requirements of three-dimensional dynamic turning force and the shortcomings of the tool bar type and platform type piezoelectric dynamometer. Han Lili [18] designed а piezoelectric three-way drilling force measuring instrument using only four piezoelectric quartz chips to simultaneously measure the torque, radial force and axial force generated in the drilling process, in order to overcome the shortcomings of the previous piezoelectric threeway drilling force measuring instrument which used more quartz chips, so the assembly process was very high, the debugging was difficult, and the manufacturing cost was high.

4.3 Crash Test

Collision detection can be used in vehicle collision detection or robot arm collision detection. Lin [19] proposed an intelligent collision sensor with the characteristics of "inertial force detection electromagnetic force servo" to solve the problem of low sensitivity of end collision detection of industrial robots. Chen [20] designed a three-dimensional anti-collision force sensor, which can use one input to realize the collision force test in the three directions of x, y and z. When used in 6-DOF series welding robot ends, it can not only protect the robot itself, but also install on the end effector of other equipment to protect the equipment

5. DEVELOPMENT TREND OF THREE-DIMENSIONAL FORCE SENSOR

At present, three-dimensional force sensor has been deeply researched in terms of elastic body structure design, voltage signal acquisition system, calibration and decoupling algorithm, but there are also the following problems. Type selection: only the stress is considered, but the load is not considered; Only the static measuring range is considered, and the requirements for dynamic acceleration and overload capacity are not considered: Only measurement under normal temperature is considered, and the influence of temperature change on accuracy is not considered. Usage: The improper spatial position of the sensor causes the sensor to bear a certain load and the dynamic measurement range is reduced. Price: the price of three-dimensional force sensor in domestic and foreign markets is generally high, and the price will be high, which is the main factor affecting the development. Special fields: The three-dimensional force sensor developed abroad has been successfully applied to the military industry and other national strategic industries, but the development of the sensor industry in China is slow and currently relies on imports. For the national security, the development of the sensor has been restricted

5.1 Miniaturization

The development of sensor miniaturization is a hot spot of current research, the sensor application field has been developed to the cardiovascular and other small space field, at the same time the design of the sensor needs to adapt to this small space, but at the same time the performance of the sensor can not be reduced, but need to improve. Therefore, the design of sensors with high sensitivity, simple structure and small size is one of the current research hotspots.

5.2 Intelligence

The development of sensor intelligence is the focus of current research. The intelligence of the sensor can better realize the detection of precise force. And it can conduct independent analysis

and decision after force value detection. At the same time, it can adjust its own performance in different environments and maintain high precision measurement.

5.3 High-performance decoupling

The sensor needs to be decoupled after the design is completed. Some sensors can eliminate the impact of dimensional coupling through their own structure, but some sensors still need to be decoupled through software algorithms, such as least square method, neural network, extreme learning machine and genetic algorithm. Aiming at how to improve the decoupling speed of software algorithm, it is necessary for scholars to study the decoupling algorithm with fast speed and high precision.

6. CONCLUSION

This paper introduces the three-dimensional force sensor based on the measuring principle of resistance strain gauge, capacitance type, piezoelectric type.At present, resistance strain gauge three-dimensional force sensor is widely used and relatively mature. The characteristics of combined and integrated elastomer structure of Three-dimensional force sensor are summarized. The application of Three-dimensional force sensor in medical rehabilitation, turning force detection and collision detection is introduced. It reference significance has important for developing Three-dimensional force sensor in special environment. Finally, combined with the application status of Three-dimensional force sensor, the development trend of Threedimensional force sensor is prospected.

DISCLAIMER (ARTIFICIAL INTELLIGENCE)

Author(s) hereby declare that NO generative AI technologies such as Large Language Models (ChatGPT, COPILOT, etc.) and text-to-image generators have been used during the writing or editing of this manuscript.

COMPETING INTERESTS

Authors have declared that no competing interests exist.

REFERENCES

 Staub C, Ono K, Mayer H, et al. Remote minimally invasive surgery-haptic feedback and selective automation in medical robotics [J]. Applied Bionics and Biomechanics. 2011;8(2):221-236.

- Fontanelli GA, Buonocore LR, Ficuciello F, et al. An external force sensing system for minimally invasive robotic surgery[J]. IEEE/ASME Transactions on Mechatronics. 2020;25(3):1543-1554.
- Liu K, Ye FC. Review and analysis of recent developments for VTOL vehicles[J]. Advances in Aeronautical Science and Engineering. 2015;6(2):127-138,159
- WANG B. Research on hybrid vertical takeoff and landing aircrafts[D]. Changsha National University of Defense Technology. 2016:14-15
- Liu WL, Wang DZ, Liu S, et al. Several foreign rocket engine thrust vector measuring devices[J]. Journal of Rocket Propulsion. 2021;47(04):6-12.
- Hong MB, Park H, Yoon YH, et al. A novel elastic structure for three-axis force/torque sensor: Kinematic design and feasibility study[J]. IEEE Sensors Journal. 2018;18 (17):6969-6977.
- HUANG Y, YUAN H, KAN W, et al. A flexible three-axial capacitive tactile sensor with multilayered dielectric for artificial skin applications[J]. Microsystem Technologies, 2016.
- Liang G, Wang Y, Mei D, et al. Flexible capacitive tactile sensor array with truncated pyramids as dielectric layer for three-axis force measurement[J]. Journal of Microelectromechanical Systems. 2015; 24(5):1510-1519.
- Pan Oi, Wan Zhou, YI Shilin. Design of three-dimensional force tactile sensor for robot based on PVD [J]. Chinese Journal of Sensors and Actuators. 2015;28(05): 648-653.
- Liu W, YU P, GU C, et al. Fingertip Piezoelectric Tactile Sensor Array for Roughness Encoding Under Varying Scanning Velocity[J]. IEEE Sensors Journal. 2017;17(21):6867-6879.
- 11. Cao HB, GE YJ, Sun YX, et al. Review on Research and Development of Six-Axis

Force/Torque Sensor Measurement & Control Technology. 2020;39(5):15 -20.

- Gong HB, SU J, XU G.et al Design and calibration of multi-sensor parallel 3D force measurement platform [J]. Journal of Jilin University Engineering and Technology Edition. 2013,43(6):1518-1522.
- Zhao YZ, Niu Z, Jiao LH, et al. Measurement model and calibration experiment of new over-constrained and orthogonal parallel six-dimensional force sensor[J]. Journal of Mechanical Engineering. 2016, 52(18):16-23.
- Qin YL, Liu C, Xu K, et al. Design and analysis of elastomer for small threedimensional force sensor [J]. Machine Building. 2024,62(03):27-30+37.
- Liu YZ, Mia0 YZ, Zhang K.et al. Design of Three-dimensional Force Sensor Based on FBG for Pulmonary Intervention [J]. Journal of Zhengzhou University (Engineering Science); 2024.
- Luo W, Li GR, Li YL, et al. Design and implementation of upper limb exoskeleton rehabilitation system based on force sensing monitoring [J]. Biomedical Engineering and Clinical Medicine. 2022; 26(04).
- Zhang J, Wang ZH, LI X Y et al. Development of integral piezoelectric three-way turning dynamometer [J]. Technique Instrument and Sensor. 2022; (07):123-126.
- HAN L L, SUN B Y, QIAN Min. The Design and Experiment of New Piezoelectric Three-direction Drilling Dynamometer [J]. Piezoelectectrics & Acoustooptics. 2007, (03):283-285+288.
- Lin YZ, Wang SH, Huang BP et al. Robotic intelligent collision sensor based on inertial feedback [J]. Instrument Technique and Sensor. 2020;(07):6-10.
- Chen H. Design of 3 DOF Anti-crashing Force Sensor of Welding Robot [J]. Forestry Machinery & Woodworking Equipment. 2007;(03):30-31.

Disclaimer/Publisher's Note: The statements, opinions and data contained in all publications are solely those of the individual author(s) and contributor(s) and not of the publisher and/or the editor(s). This publisher and/or the editor(s) disclaim responsibility for any injury to people or property resulting from any ideas, methods, instructions or products referred to in the content.

© Copyright (2024): Author(s). The licensee is the journal publisher. This is an Open Access article distributed under the terms of the Creative Commons Attribution License (http://creativecommons.org/licenses/by/4.0), which permits unrestricted use, distribution, and reproduction in any medium, provided the original work is properly cited.

Peer-review history: The peer review history for this paper can be accessed here: https://www.sdiarticle5.com/review-history/123710